MONTHLY FACTSHEET FEBRUARY 2023

TREETOP MULTI STRATEGIES DYNAMIC (EUR)

A SUB-FUND OF TREETOP SICAV - MANAGED BY TREETOP ASSET MANAGEMENT S.A., A MANAGEMENT COMPANY

UNDER LUXEMBOURG LAW

The present marketing communication on its own does not give complete information about the SICAV and should therefore be read before any investment together with the Key Information Document (KID), the prospectus as well as the latest annual/semi-annual report of the SICAV.

FUND OBJECTIVE, STRATEGY AND RISKS (Class A EUR)

The product aims to bring exposure to shares of companies in global developed and emerging markets indirectly through investments in units or shares of undertakings for collective investment.

Under normal market conditions, the product's portfolio mainly consists of shares of undertakings for collective investment with variable capital ("UCI"). The product may invest up to 100% of its net assets in shares of undertakings for collective investment investing mainly in shares and/or other securities giving access to the capital of companies in global developed and emerging markets.

The product will seek a balanced allocation between indexed undertakings for collective investment, aiming to track stock indices as closely as possible and actively managed undertakings for collective investment having an investment policy of selecting shares according to a manager-specific approach, regardless of whether they are part of a stock index. The choice of undertakings for collective investment will seek to ensure diversification in management styles, economic sectors and geographic areas. Active undertakings for collective investment will mainly be undertakings for collective investment managed or promoted by TreeTop Asset Management S.A. or its affiliates.

The product is actively managed without referring to any stock market indices.

You can request the redemption of your product every bank working day in Brussels, the redemption operations are carried out on a daily basis, subject to the limitations outlined in the prospectus and the articles of association.

The product does not distribute dividends (which means that the income generated by the product is added to the share price).

The product is aimed at individuals or legal entities wishing to invest for the long term (we recommend an investment horizon of 6 years). The investor must have a good knowledge of the risks associated with financial markets and be prepared to accept capital losses due to fluctuations in the value of the assets in the portfolio.

These objectives as well as the investment policy are an exact copy of those indicated in the corresponding KID.

The investment which is promoted concerns the acquisition of units or shares in a fund, and not in a given underlying asset.

The summary risk indicator is a guide to the level of risk of this product compared to other products. It shows how likely it is that the product will lose money because of movements in the markets or because we are not able to pay you.

We have classified this product as 4 out of 7, which is a medium risk class. This indicator assesses potential losses in future returns at a medium level, and poor market conditions could affect the value of the shares in which the product invests and therefore the value of the product itself.

The product is classified in this particular category because, through its portfolio invests in equities, which are generally more risky than bonds or money market instruments.

Under unusual market conditions, other risks could arise: capital risk (the product is not subject to capital guarantee or capital protection, investors may therefore lose all or part of their capital), sustainability risk (environmental, social or governance event or condition that could cause an important negative impact on the value of an investment), risk associated with external factors (uncertainty relating to certain environmental elements, such as the tax regime), and currency risk (the assets consist mainly of shares of UCIs. Although these shares may be denominated in EUR, the assets held by these UCIs may be denominated in various currencies depending on the markets in which they invest. Fluctuations in exchange rates between the euro and these various currencies will therefore have an influence on the NAV of the product). Please refer to the prospectus for more details.

As this product does not include capital protection, particularly against market fluctuations, you could lose all or part of your investment, but not more than the amount of your investment.

PERFORMANCE AND NAV EVOLUTION (Class A EUR)

NAV evolution of TreeTop Multi Strategies Dynamic A since inception

Class A - EUR capitalisation		
NAV as of 28/02/23	€ 129.94	
ISIN code	BE6302945793	

TreeTop Asset Management Belgium

TreeTop Asset Management S.A.

T		P
	_	

TREE





BE6302946809

General Information

Promoter

Distributor

Share Classes

Legal form Sub-fund of an Open ended fund under Belgian law Undertaking for Collective Type of financial product Investment Indefinite Duration of the product Sub-funds Assets € 41 million Custodian CACEIS Bank, Belgium Branch Financial serv. Belgium CACEIS Bank, Belgium Branch Auditors Deloitte Liquidity Daily (NAV published on www.fundinfo.com) Management fee 0.40% per annum Entry/exit fee 0% Fee for a change of 0.1% for a change to TreeTop World ESG Leaders Equity Index sub-fund A: 1.8%; AD: 1.8% Management fees and other adm. or operating costs Transaction costs A: 0.2%; AD: 0.2% Stock exch. transaction tax 1.32% max. € 4,000 (A class) Not applicable (AD class) Belgian savings tax on Not applicable redemption Belgian withholding tax Not applicable (A class) 30% on dividends (AD class)

Definition

Risk Indicator

Currency breakdown



For further information on the risk indicator of the fund, please refer to the latest KID and prospectus.

The word "fund" is used as a generic

term to designate a SICAV or a sub-

fund of a SICAV

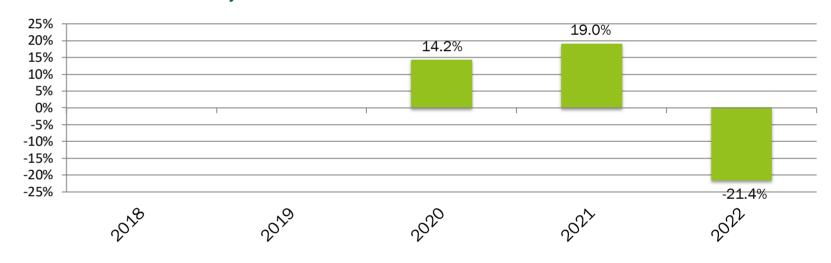
Performance summary



180

TreeTop Multi		
	Strat. Dynamic A	
Cumulated r	eturns	
February	-1.5%	
YTD	3.1%	
1 year	-8.4%	
Annualized r	eturns	
3 years	5.5%	
Inception	6.6%	

Calendar year performance of TreeTop Multi Strategies Dynamic A since inception As of 31st December of each year



Source: CACEIS Bank, Belgium Branch for the period 2019 - 2023 (25/01/19=100 at inception).

Past performance and NAV evolution are no guarantee of future performance.

The returns, calculated in the reference currency (EUR), do not reflect any entry charges or tax a Belgian private individual might have to pay. There is another share class (AD EUR): the relevant returns as well as the net asset value evolution are available on request and free of charge from TreeTop Asset Management and are also presented on our website https://www.treetopam.com/en/funds/treetop-active-funds.

PORTFOLIO STRUCTURE

Composition of the portfolio

Component	Type of managmt	Name of the UCI*	% NAV
	Active management(1)	TREETOP GLOBAL DYNAMIC I EUR	17.4%
		TREETOP SEQUOIA EQUITY I EUR	17.2%
		AUBREY EUROPEAN CONVICTION I EUR	7.6%
		TREETOP GLOBAL CONVICTION I EUR	3.3%
		AUBREY GLOBAL EMERGING MKT OPP. I EUR	3.0%
	Passive management(2)	AMUNDI INDEX MSCI WORLD SRI I EUR	19.0%
		TREETOP WORLD ESG LEADERS EQUITY INDEX IH EUR	18.9%
		AMUNDI INDEX MSCI USA SRI IH EUR	4.9%
		AMUNDI INDEX MSCI EMERGING MARKETS SRI I EUR	3.7%
		AMUNDI INDEX MSCI EUROPE SRI I EUR	2.3%
Total Global Equity Component	· · · · · · · · · · · · · · · · · · ·	· · · · ·	97.3%
Cash			2.7%
TOTAL			100.0%

Source : TreeTop Asset Management

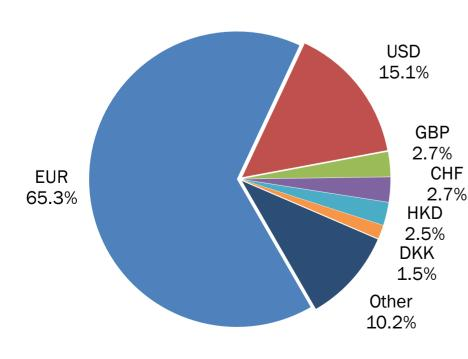
* Some UCIs are not offered to the public in Belgium. Please consult your financial advisor for more information.

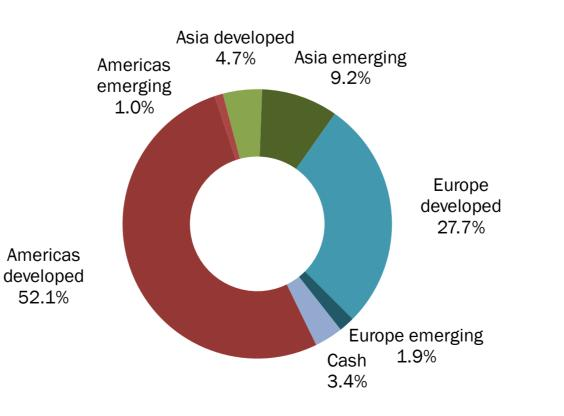
(1) Active management is based on one or more professionals to manage a fund portfolio according to their convictions. These convictions are based on analyses and research that they carry out in order to identify the investments that seem to be the most promising in order to outperform the market reference of the managed portfolio

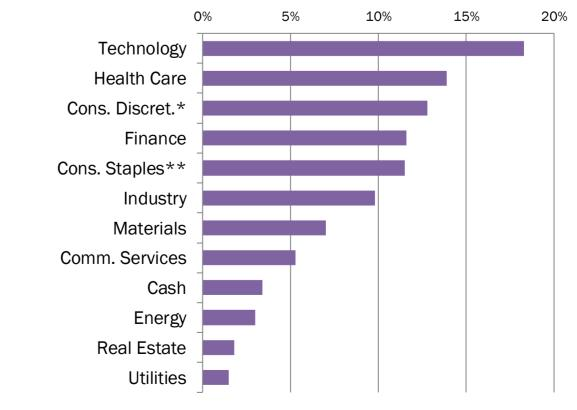
(2) The objective of passive management is to replicate, as closely as possible, the performance of a benchmark index. The chosen benchmark comprising many components, passive management provides access to a broadly diversified portfolio

Geographic breakdown of the Global Equity Component (1)

Sector breakdown of the Global Equity Component (1)







(1) This information is based on the securities held by the UCIs in the portfolio.

* Consumer Discretionary Sector: encompasses businesses sensitive to economic cycles (automotive, household durable goods, textiles & apparel, hotels, restaurants, leisure facilities, media and consumer retailing). ** Consumer Staples Sector: encompasses businesses less sensitive to economic cycles (food, beverages and tobacco, non-durable household goods, personal products, drug retailing and consumer super centers).

The KID, as well as the prospectus and periodic reports of the sub-fund are available in French and Dutch on https://www.treetopam.com/en/funds/treetop-active-funds or on request and free of charge from TreeTop Asset Management S.A. 12 rue Eugène Ruppert L-2453 Luxembourg and from the bank in charge of the fund administration in Belgium: CACEIS Bank, Belgium Branch, Avenue du Port 86C boite 320, B-1000 Brussels. Complaints can be addressed to the "Compliance officer" of TreeTop Asset Management Belgium (address at the right) or to the Mediation Service: Ombudsfin, North Gate II, Avenue Roi Albert II 8 B-1000 Brussels (www.ombudsfin.be or ombudsman@ombudsfin.be). You can obtain a summary of the rights of investors at https://www.treetopam.com/en/regulatory-information (in English) in the section "Rights of investors in UCIs managed by TreeTop".



TreeTop Asset Management Belgium 79 rue des Francs box 7 B-1040 Brussels Tel: +32 2 613 15 30 info@treetopam.com